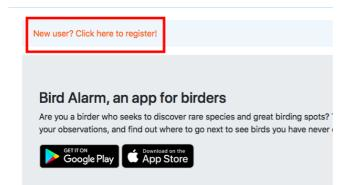
## How do I register?

Go to www.birdalarm.com and click here:



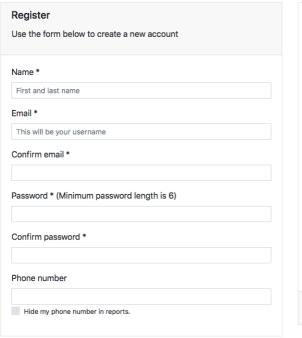
Or here:

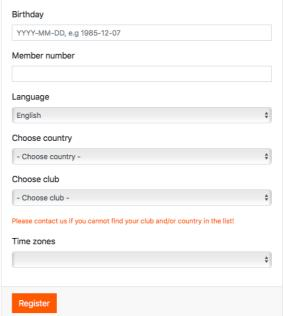
## Not yet registered?

Signing up is quick and easy! Join Bird Alarm and begin to tag your sightings today.



Fill in the registration form and click on Register.





## **Accept your registration**

Once your registration is made, you will receive an email with an activation link that you will need to press to activate your account. Your registration is complete as soon as you have accepted the terms. Follow the instructions shown on the screen to proceed. Note that Bird Alarm has a right to block a user if the terms and conditions are violated.

If you are a member of Club300 – Sweden, you will have to pay your Bird Alarm subscription directly to your club admin. See more information on <a href="https://www.club300.se">www.club300.se</a>. Otherwise, go to the Shop tab to make your payment.